Multilayer Ceramic Chip Capacitors

C0603X5R0J153M030BA



TDK item description C0603X5R0J153MT****

TDK item description C0003A3K0J155M1****		~~~~~~~~~~~~~~~~~~~~~~~~~~~~~~~~~~~~~~
Applications	Commercial Grade	
Feature	General General (Up to 50V)	
Series	C0603 [EIA 0201]	6
Status	Production (Not Recommended for New Design)	Dimensions in m

Size		
Length(L)	0.60mm ±0.03mm	
Width(W)	0.30mm ±0.03mm	
Thickness(T)	0.30mm ±0.03mm	
Terminal Width(B)	0.10mm Min.	
Terminal Spacing(G)	0.20mm Min.	
Recommended Land Pattern (PA)	0.25mm to 0.35mm	
Recommended Land Pattern (PB)	0.20mm to 0.30mm	
Recommended Land Pattern (PC)	0.25mm to 0.35mm	

Electrical Characteristics		
Capacitance	15nF ±20%	
Rated Voltage	6.3VDC	
Temperature Characteristic	X5R(±15%)	
Dissipation Factor (Max.)	5%	
Insulation Resistance (Min.)	6666ΜΩ	

Other	
Soldering Method	Reflow
AEC-Q200	No
Packing	Punched (Paper)Taping [180mm Reel]
Package Quantity	15000pcs

! Images are for reference only and show exemplary products.

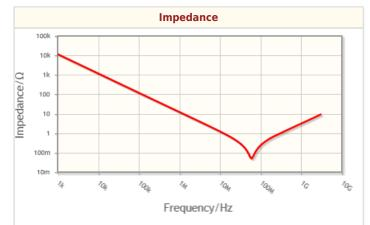
! This PDF document was created based on the data listed on the TDK Corporation website.

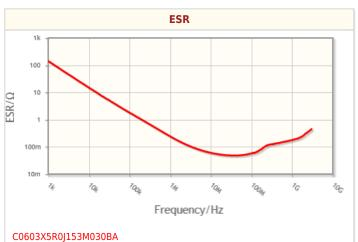
! All specifications are subject to change without notice.

*****<u>⊗</u>TDK* **Multilayer Ceramic Chip Capacitors**

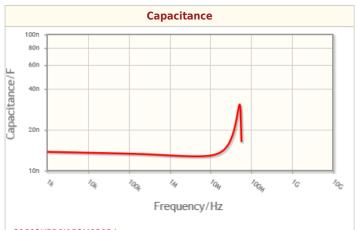
C0603X5R0J153M030BA

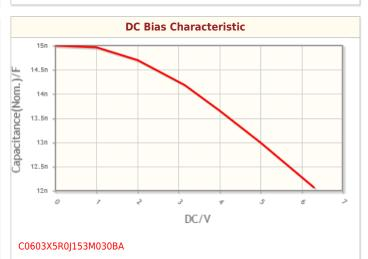


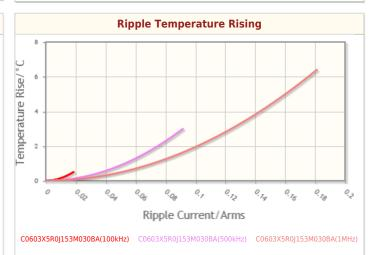




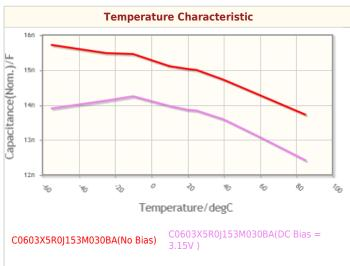
C0603X5R0J153M030BA







C0603X5R0J153M030BA



! Images are for reference only and show exemplary products.

! This PDF document was created based on the data listed on the TDK Corporation website.

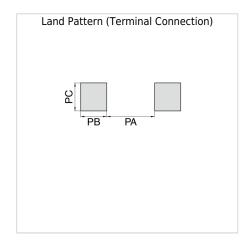
! All specifications are subject to change without notice.

Characteristic Graphs(This is reference data, and does not guarantee the products characteristics.)

C0603X5R0J153M030BA



Associated Images



! Images are for reference only and show exemplary products.

! This PDF document was created based on the data listed on the TDK Corporation website.

! All specifications are subject to change without notice.